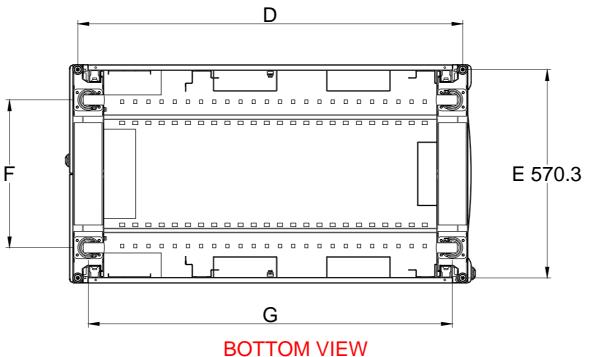




## NOTES:

- 1. COMPLY WITH ALL APPLICABLE NATIONAL, STATE AND LOCAL ELECTRICAL REGULATIONS.
- 2. REFER TO THE PRODUCT DOCUMENTATION FOR ADDITIONAL DETAILS PRIOR TO INSTALLATION AND SITE PREPARATION WORK.
- 3. ALL DIMENSIONS ARE IN MILLIMETERS.
- 4. NET WEIGHT OF ENCLOSURE IS 110-150 Kg.
- 5. CABLE ENTRY IS TOP OR BOTTOM OF ENCLOSURE.
- 6. FRONT AND REAR SERVICE ACCESS REQUIRED.
- 7. AIR FLOW AND SERVICE REQUIREMENTS, AS WELL AS MINIMUM CLEARANCE TO FIRE

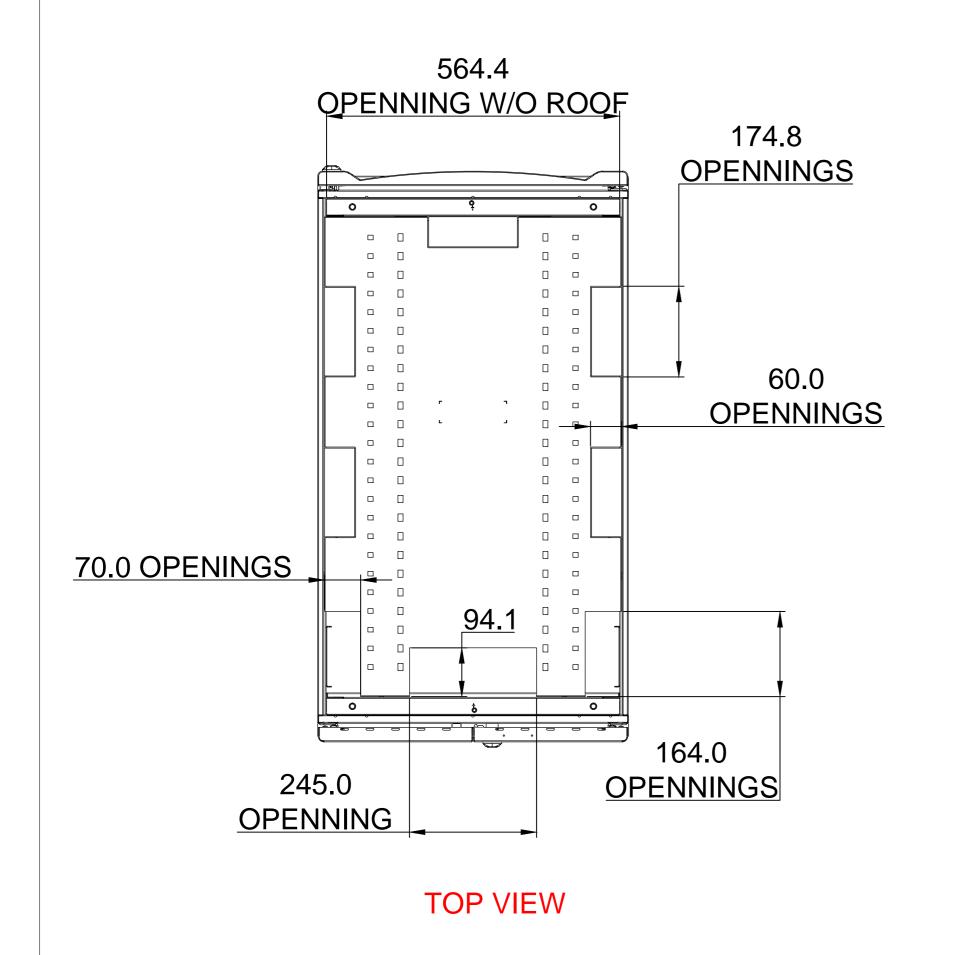
SUPPRESSION SYSTEMS SHOULD BE CONSIDERED WHEN LOCATING THE ENCLOSURE.

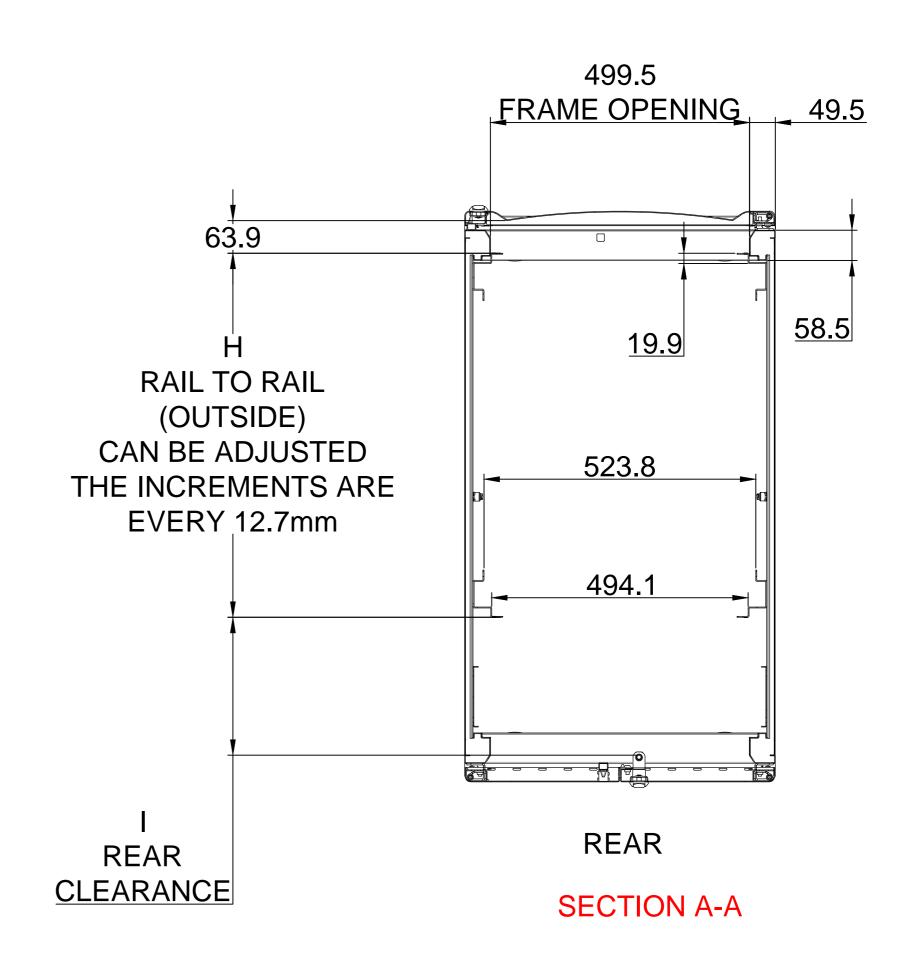


THIS DRAWING AND SPECIFICATIONS HEREIN ARE THE PROPERTY OF Rakworx AND SHALL NOT BE COPIED, REPRODUCED OR USED IN WHOLE OR IN PART, AS THE BASIS FOR THE MANUFACTURE OR SALE OF ITEMS WITHOUT WRITTEN PERMISSION FROM Rakworx. THIS DRAWING IS BASED UPON LATEST AVAILABLE INFORMATION AND IS SUBJECT TO CHANGE

WITHOUT NOTICE.

	Name	Date	Desc	Drawir	ng No.	
Drawn by Approved by			R			
D		or V			Unit:	mm
No	3KVV	orX	Scale: 1:1	Third angle projection	Sheet:	

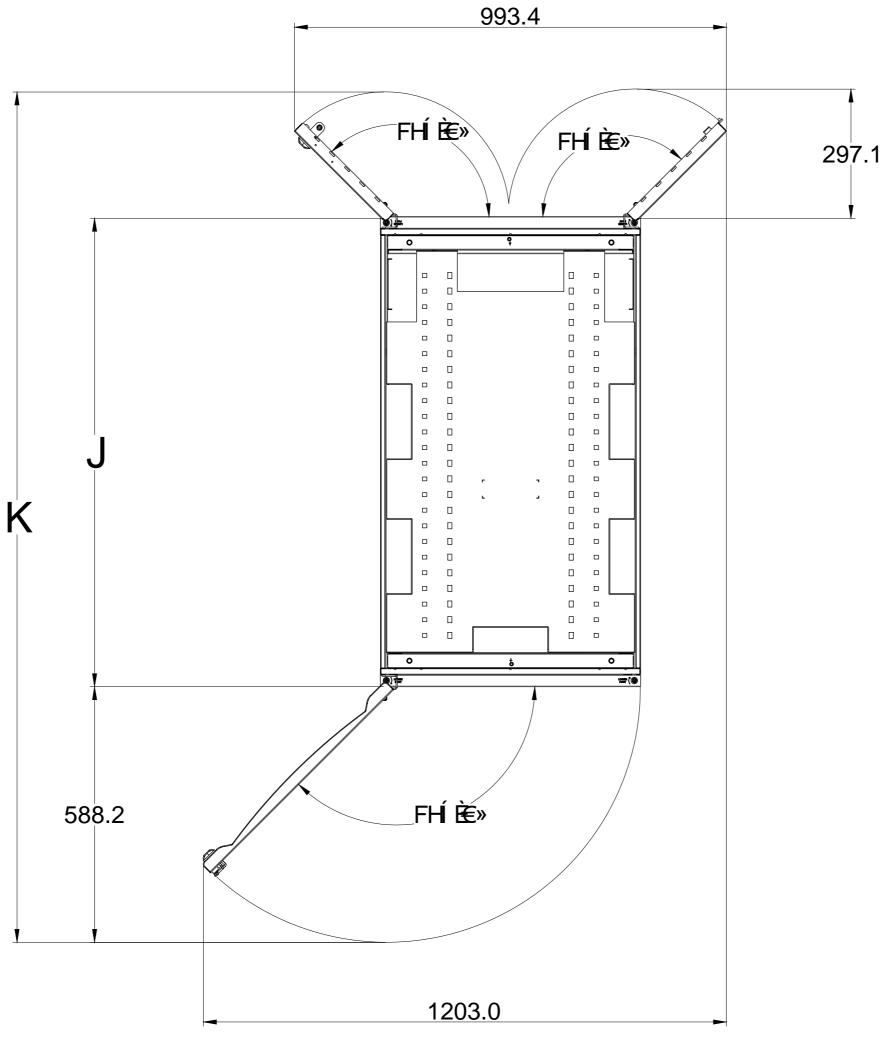




**FRANT** 

THIS DRAWING AND SPECIFICATIONS HEREIN ARE THE PROPERTY OF Rakworx AND SHALL NOT BE COPIED, REPRODUCED OR USED IN WHOLE OR IN PART, AS THE BASIS FOR THE MANUFACTURE OR SALE OF ITEMS WITHOUT WRITTEN PERMISSION FROM Rakworx. THIS DRAWING IS BASED UPON LATEST AVAILABLE INFORMATION AND IS SUBJECT TO CHANGE WITHOUT NOTICE.

	Name	Date	Desc	Drawi	ng No.	
Drawn by Approved by			RCS			
RakworX				INCO	Unit:	mm
Νc	IKW		Scale: 1:1	Third angle projection	Sheet:	



TOP VIEW (DOORS FULLY OPEN)

THIS DRAWING AND SPECIFICATIONS HEREIN
ARE THE PROPERTY OF
Rakworx AND SHALL NOT BE COPIED,
REPRODUCED OR
USED IN WHOLE OR IN PART, AS THE BASIS
FOR THE MANUFACTURE
OR SALE OF ITEMS WITHOUT WRITTEN
PERMISSION FROM Rakworx. THIS DRAWING IS
BASED UPON LATEST AVAILABLE
INFORMATION AND IS SUBJECT TO CHANGE
WITHOUT NOTICE.

_							
I		Name	Date	Desc	Drawing No.		
	Drawn by						
	Approved by			R	CS		
s	Da					Unit:	mm
	No	IKVV	orX	Scale: 1:1	Third angle projection	Sheet:	

NO.	Drawing No.	А	В	С	D	E	F	G	Н	I	J	K	L	М	
1	RCS62100	1000.0	927.6	981.6	953.3	570.3	404.6	895.6	656.8	160.0	977.8	1856.6	1955.0	1999.5	42U
2	RCS62107	1070.0	997.6	1051.6	1023.3	570.3	404.6	965.6	707.6	230.0	1047.8	1926.6	1955.0	1999.5	42U
3	RCS62110	1100.0	1027.6	1081.6	1053.3	570.3	404.6	995.6	707.6	260.0	1077.8	1956.6	1955.0	1999.5	42U
4	RCS62120	1200.0	1127.6	1181.6	1153.3	570.3	404.6	1095.6	707.6	360.0	1177.8	2056.6	1955.0	1999.5	42U
5	RCS68100	1000.0	927.6	981.6	953.3	570.3	404.6	895.6	656.8	160.0	977.8	1856.6	2221.7	2266.2	48U
6	RCS68107	1070.0	997.6	1051.6	1023.3	570.3	404.6	965.6	707.6	230.0	1047.8	1926.6	2221.7	2266.2	48U
7	RCS68110	1100.0	1027.6	1081.6	1053.3	570.3	404.6	995.6	707.6	260.0	1077.8	1956.6	2221.7	2266.2	48U
8	RCS68120	1200.0	1127.6	1181.6	1153.3	570.3	404.6	1095.6	707.6	360.0	1177.8	2056.6	2221.7	2266.2	48U

THIS DRAWING AND SPECIFICATIONS HEREIN ARE THE PROPERTY OF Rakworx AND SHALL NOT BE COPIED, REPRODUCED OR USED IN WHOLE OR IN PART, AS THE BASIS FOR THE MANUFACTURE OR SALE OF ITEMS WITHOUT WRITTEN PERMISSION FROM Rakworx. THIS DRAWING IS BASED UPON LATEST AVAILABLE INFORMATION AND IS SUBJECT TO CHANGE WITHOUT NOTICE.

EIN		Name	Date
	Drawn by		
S	Approved by		
G IS E	Ra	kw	orX

Desc	Drawing No.	
i		
ſ	Unit: mm	
Scale: 1:1	Third angle projection	Sheet: